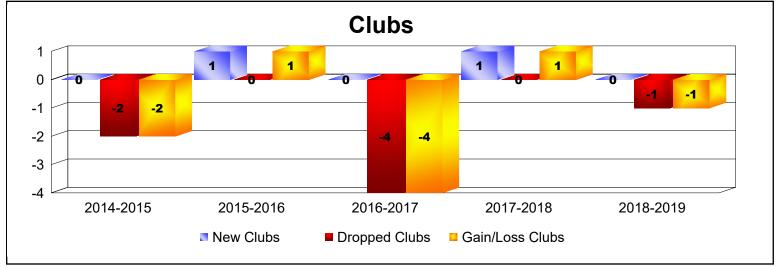
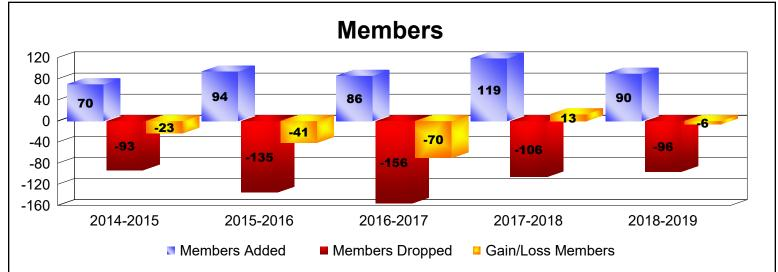
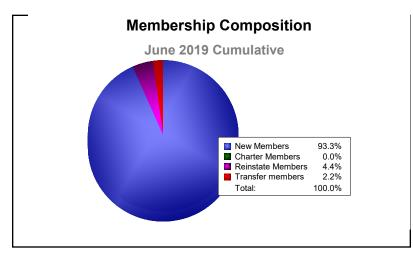
District 7 O

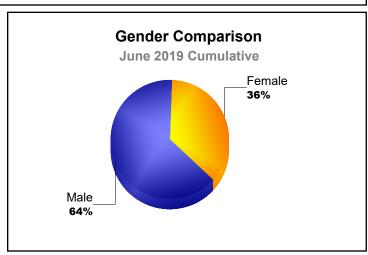
As of June 2019 Cumulative

| Year | New Clubs | Dropped Clubs | Gain/ Loss Clubs | New Members | Charter Members | Reinstate Members | Transfer Members | Total Member Added | Total Members Dropped | Gain/ Loss Members |
|-----------|--------------|------------------|------------------------|----------------|--------------------|----------------------|---------------------|--------------------------|-----------------------------|--------------------------|
| 2014-2015 | 0 | -2 | -2 | 62 | 1 | 3 | 4 | 70 | -93 | -23 |
| 2015-2016 | 1 | 0 | 1 | 66 | 26 | 2 | 0 | 94 | -135 | -41 |
| 2016-2017 | 0 | -4 | -4 | 83 | 0 | 3 | 0 | 86 | -156 | -70 |
| 2017-2018 | 1 | 0 | 1 | 84 | 23 | 9 | 3 | 119 | -106 | 13 |
| 2018-2019 | 0 | -1 | -1 | 84 | 0 | 4 | 2 | 90 | -96 | -6 |
| Average | 0 | -1 | -1 | 76 | 10 | 4 | 2 | 92 | -117 | -25 |









MBR0065 Page 1 of 1 10/23/2019 1:29:22PM